

Site Usage

102,157 Pageviews

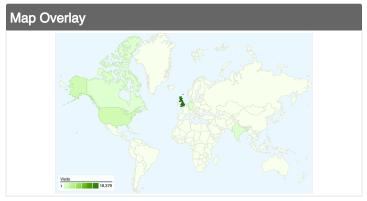
4.10 Pages/Visit

58.07% Bounce Rate

00:05:29 Avg. Time on Site

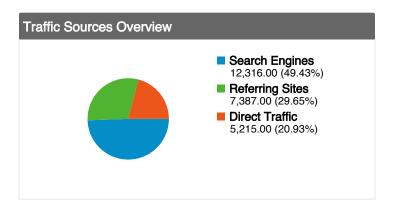
56.06% % New Visits

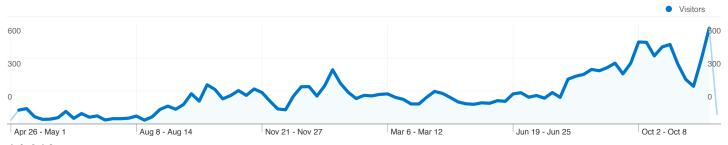
Absolute Unique Visitors Visitors 300 Apr 26 - May 1 | Aug 8 - Aug 14 | Nov 21 - Nov 2 | Mar 6 - Mar 12 | Jun 19 - Jun 25 | Oct 2 - Oct **Visitors** 14,019



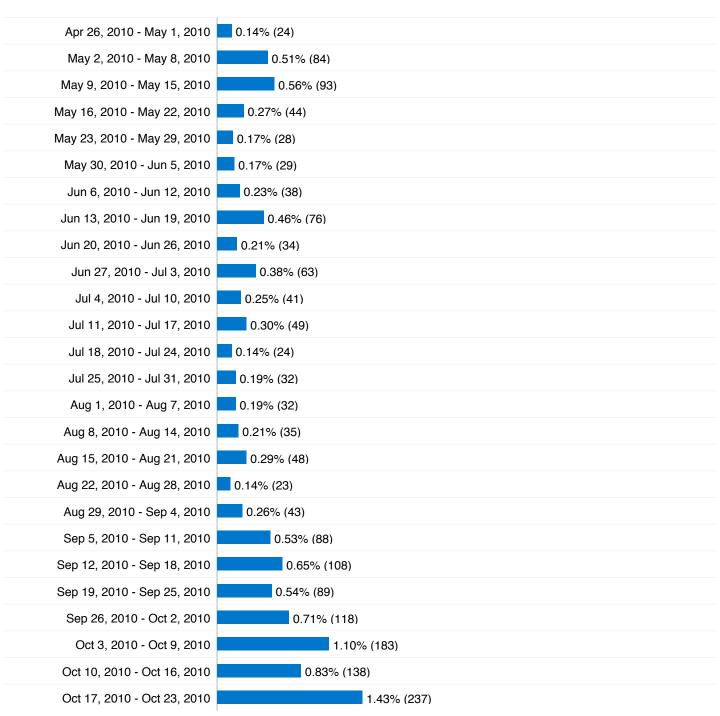
| sitors Ove | | | | | Visitors |
|----------------|----------------|----------------|----------------|-----------------|-----------|
| 00 | | | | | 6 |
| 00 | | A | | W | |
| ~ ~~ | ~~~ | \\\\ | ~ | / | 0 |
| Apr 26 - May 1 | Aug 8 - Aug 14 | Nov 21 - Nov 2 | Mar 6 - Mar 12 | Jun 19 - Jun 25 | Oct 2 - O |
| √isitors | | | | | |
| 14,019 | | | | | |
| • | | | | | |
| | | | | | |

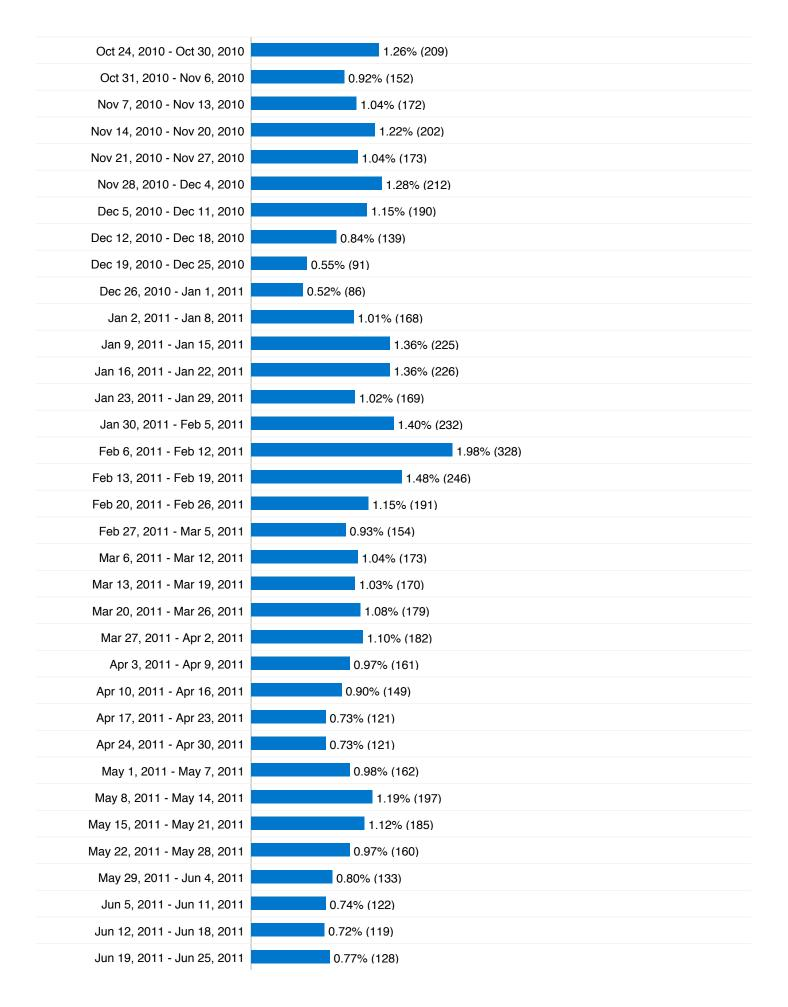
| Content Overview | | | | |
|------------------|-----------|-------------|--|--|
| Pages | Pageviews | % Pageviews | | |
| 1 | 27,355 | 26.78% | | |
| /user/login | 2,615 | 2.56% | | |
| /frontpage | 1,700 | 1.66% | | |
| /create | 1,249 | 1.22% | | |
| /users/cfollows | 1,166 | 1.14% | | |

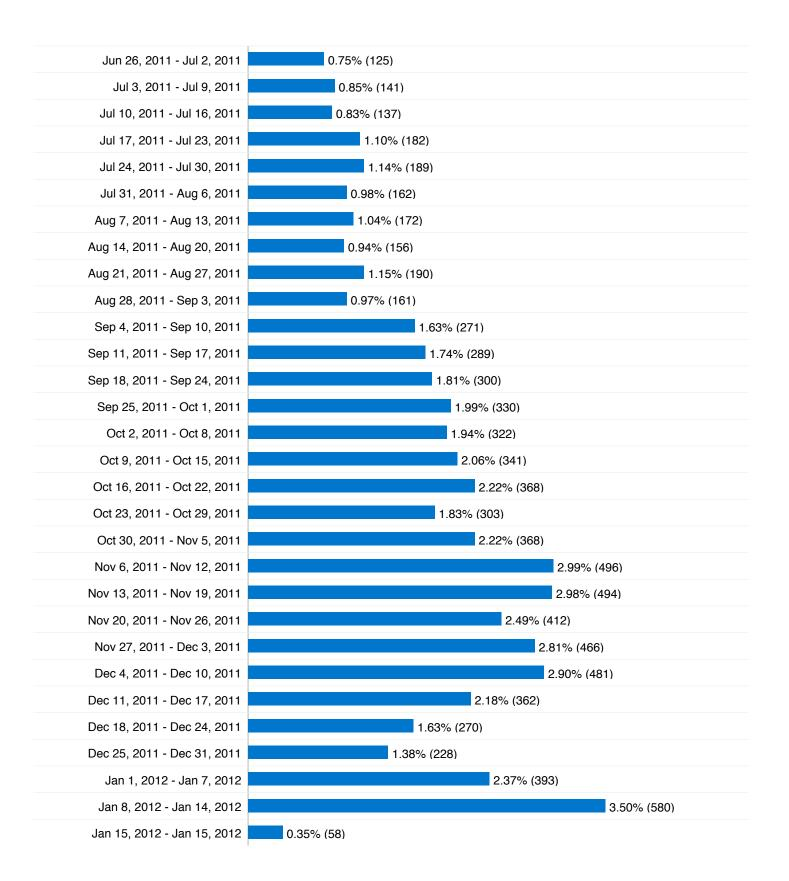


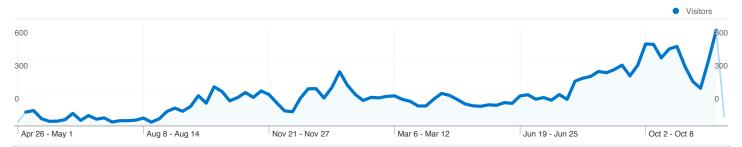


14,019 Absolute Unique Visitors









14,019 people visited this site



14,019 Absolute Unique Visitors

______ 102,157 Pageviews

4.10 Average Pageviews

00:05:29 Time on Site

58.07% Bounce Rate

56.06% New Visits

Technical Profile

| Browser | Visits | % visits |
|--------------------------|--------|----------|
| Safari | 8,100 | 32.51% |
| Firefox | 7,867 | 31.57% |
| Internet Explorer | 4,931 | 19.79% |
| Chrome | 3,558 | 14.28% |
| Mozilla Compatible Agent | 154 | 0.62% |

process.arts.ac.uk Traffic Sources Overview



All traffic sources sent a total of 24,918 visits

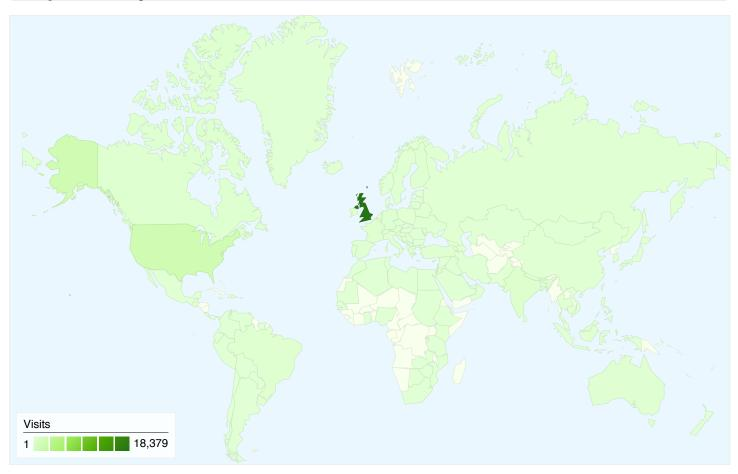


Top Traffic Sources

| Sources | Visits | % visits |
|----------------------------------|--------|----------|
| google (organic) | 11,703 | 46.97% |
| (direct) ((none)) | 5,215 | 20.93% |
| facebook.com (referral) | 1,475 | 5.92% |
| blackboard.arts.ac.uk (referral) | 1,386 | 5.56% |
| my.arts.ac.uk (referral) | 687 | 2.76% |

| Keywords | Visits | % visits |
|------------------|--------|----------|
| process arts | 2,904 | 23.58% |
| process.arts | 499 | 4.05% |
| (not provided) | 157 | 1.27% |
| process art | 156 | 1.27% |
| cardboard sphere | 141 | 1.14% |

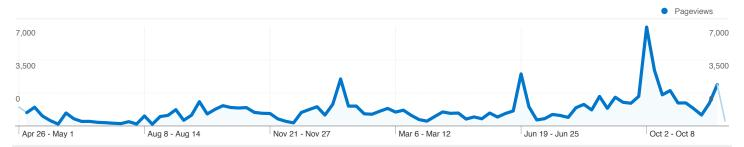
Site Usage



24,918 visits came from 138 countries/territories

| Visits 24,918 % of Site Total: 100.00% | Pages/Visit 4.10 Site Avg: 4.10 (0.00%) | 00:05 : Site Avg: | | % New Visits 56.06% Site Avg: 56.06% (-0.01%) | Bounce 58.07 Site Avg: 58.07 | % |
|--|---|-----------------------------|-------------|--|--|-------------|
| Country/Territory | | Visits | Pages/Visit | Avg. Time on Site | % New Visits | Bounce Rate |
| United Kingdom | | 18,379 | 4.79 | 00:06:37 | 46.66% | 54.20% |
| United States | | 1,850 | 2.02 | 00:03:14 | 83.95% | 70.86% |
| India | | 399 | 1.66 | 00:01:15 | 91.23% | 76.19% |
| Canada | | 284 | 1.91 | 00:01:24 | 94.72% | 72.18% |
| Germany | | 217 | 2.12 | 00:01:48 | 80.18% | 64.98% |
| Brazil | | 208 | 1.74 | 00:00:35 | 75.00% | 73.56% |
| Italy | | 204 | 2.36 | 00:02:05 | 73.04% | 60.29% |
| France | | 176 | 2.29 | 00:01:25 | 86.36% | 65.34% |
| Australia | | 146 | 2.03 | 00:00:59 | 91.78% | 71.92% |

| Finland | 130 | 8.88 | 00:16:29 | 36.92% | 36.15% |
|---------|-----|------|----------|--------|---------------|
| | | | | | 1 - 10 of 138 |



Pages on this site were viewed a total of 102,157 times

102,157 Pageviews

______ 60,841 Unique Views

58.08% Bounce Rate

Top Content

| Pages | Pageviews | % Pageviews |
|-----------------|-----------|-------------|
| 1 | 27,355 | 26.78% |
| /user/login | 2,615 | 2.56% |
| /frontpage | 1,700 | 1.66% |
| /create | 1,249 | 1.22% |
| /users/cfollows | 1,166 | 1.14% |